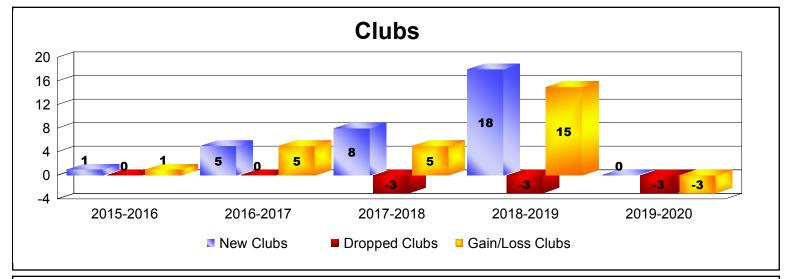
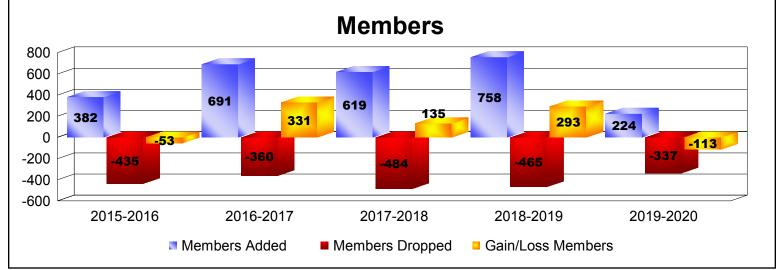
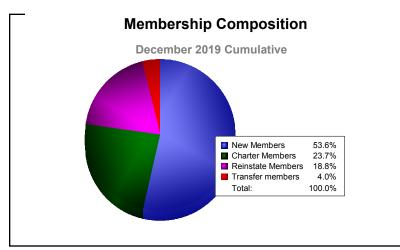
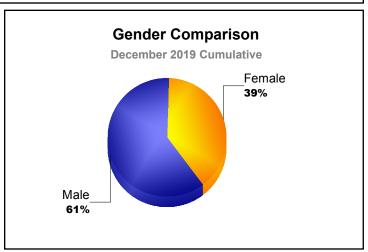
District 320 B As of December 2019 Cumulative

Year	New Clubs	Dropped Clubs	Gain/ Loss Clubs	New Members	Charter Members	Reinstate Members	Transfer Members	Total Member Added	Total Members Dropped	Gain/ Loss Members
2015-2016	1	0	1	246	92	43	1	382	-435	-53
2016-2017	5	0	5	483	171	19	18	691	-360	331
2017-2018	8	-3	5	401	199	11	8	619	-484	135
2018-2019	18	-3	15	260	422	67	9	758	-465	293
2019-2020	0	-3	-3	120	53	42	9	224	-337	-113
Average	6	-2	5	302	187	36	9	535	-416	119









MBR0065 Page 1 of 1 1/6/2020 4:34:45AM